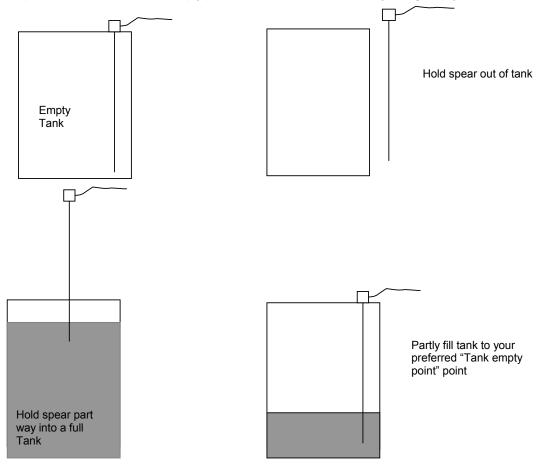


## **Top Mount Calibration for TD-4000**

#### **Two Point Calibration**

### Setting Empty: ( four different options)

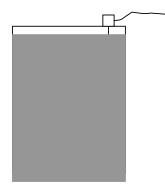
Either start with a empty tank or remove the spear from a full tank or place a portion of the spear into a full tank to set empty point other than the tank actually being empty.



Please Note: The true EMPTY point is the level of the pump-out pump fitting as it can never be emptied below this point.

Follow directions on screen

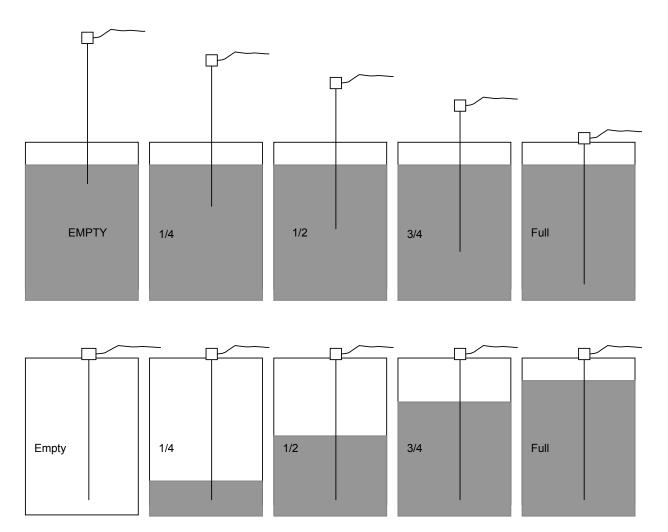
# Setting Full:



Insert the spear into a full Tank

### Five Point Calibration:

You can either fill the tank to the set points or if you know the point heights you can mark the spear and insert into a fill tank to the marked points setting each point as you insert the spear.



### Follow directions on screen

©

All technologies, design and Intellectual property is owned by Smart Switch Technologies Ltd Po Box 272, Waikanae. NZ Email: <u>info@smartswitch.co.nz</u> Web: www.smartswitch.co.nz